Powerful Performance in all Directions

PRO-MASTER 7222



HOLZHER



Feel the Power Unfolding

Use the Strengths of the 7222


PRO-MASTER 7222

Dynamics, Power and Performance

The powerful efficiency of the PRO-MASTER 7222 CNC machining center is impressive. The PRO-MASTER 7222 can easily handle even difficult machining jobs on solid wood and special materials. A comprehensive package of accessories ensures perfect adaptation to every application.

- Dynamic operation combined with heavy duty, torsionally rigid design guarantee optimum work results.
- User-friendly software as complete package with CAMPUS machine and office license.

- Edge routing and drilling up to maximum dimensions of 7,220 mm x 1,580 mm (minus cutter radius).
- 11-kW power spindle with ceramic bearings can be upgraded to 16 kW for extremely heavy work.
- Optional, fully interpolating C-axis for even higher performance.
- Precision direct drives with exceptionally high dynamic acceleration values for extremely high productivity.









Powerful High-End CNC for Heavy-Duty Machining

■ Workpiece Clamps

Variable system of matched workpiece clamps for straight and curved frame parts (optional, Fig. 1/2/3).

■ Tool Changer

Innovative shuttle-type tool changer with up to 60 tool locations supplements the selection of traveling disk changers (Fig. 4).

Drilling Head

Optional 24 spindle drilling unit and integrated grooving saw for even more efficient completion of all hole patterns (Fig. 5).

Lock Case Cutter

High performance horizontal cutting unit for effective machining of door and frame parts (Fig. 6).

CAMPUS Package

High quality, user-friendly CNC software with office and machine license. Extensive 3D simulation module as standard feature. Integrated CAD module and versatile macros for easy programming.

CabinetControl Base

Furniture design and complete CNC programs finished in minutes with just a few mouse clicks.

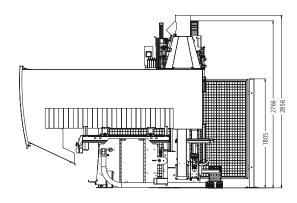


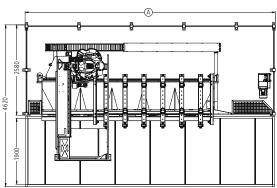






Machine	PRO-MASTER 7222	
Edge routing dimensions in X and Y directions	in X = 3,620 / 4,520 / 5,420 / 6,320 / 7,220 mm in Y = 1,580 mm (less cutter radius)	
Travel in Z direction	in Z = 565 mm	
Machining height in Z direction	in $Z=300 \text{ mm}$ (from top edge of vacuum cup)	
Cutter unit	11 kW, ceramic bearing, 1,000 - 24,000 rpm	
	11 kW (liquid cooling), 1,000 - 24,000 rpm	
	16 kW (liquid cooling), 1,000 - 24,000 rpm	
Vector speed	142 m/min	
Protection equipment	3-field footmat (pendular machining)	
Workpiece support	6 consoles incl. 8 stops	
	4 charging aids	
Drilling head	3.0 kW, 24 Spindles (18 V 6 H), incl. sawing unit for grooving in X-direction	
	Double drilling spindle in X direction or vertical adapter with double positioning force	
Workpiece clamping	100 m³/h low maintenance dry-running type vacuum pump	
	140 / 250 m³/h low maintenance dry running type vacuum pump	
Tool changer	12-position traveling disk tool changer	
	16-position pick-up tool changer with tool cover	
	40/50/60-position shuttle tool changer	
Software	CAMPUS software package incl. aCADemy CAD/CAM module with machine and office license, 3D simulation module and CabinetControl Base	





	Machine dimensions	
PRO-MASTER 7222	A (mm)	Weight (kg)
315K	7150	5 800
405K	8050	6 100
495K	8950	6 400
585K	9850	6 700
675K	10 750	7 000

The technical data specified is intended for reference only. HOLZ-HER woodworking machines are subject to constant development and are therefore subject to modification without prior notice. The illustrations are therefore not binding. Some of the machines shown also contain special equipment not included as a standard feature. For clarity, some of the machines are shown without protective hood.

Optional feature

EN – HOLZ-HER 3584 45 – Printed in Germany/Imprimé en Allemagne Printed on: 18.05.2017 – First edition: 20.09.2012

Your authorized HOLZ-HER dealer

Standard feature



HOLZ-HER GmbH Plochinger Straße 65 72622 Nürtingen Germany

T +49 (0) 70 22 702-0 kontakt@holzher.com www.holzher.com